Classic Dr. Seuss - Week One

## Day One



- 1. Read "The Cat in the Hat"
- 2. Color, Trace and Write Worksheet
- 3. Watch an episode of "The Cat in the Hat Knows a lot about That!" (PBS)
- 4. Cat in the Hat Photo Prop <u>https://www.designdazzle.com/diy-</u> <u>cat-in-the-hat-photo-prop/</u>



5. Cat in the Hat Playdough - <u>https://fun-a-day.com/cat-in-the-hat-activities-with-play-dough/</u> Cat in the Hat





#### Other Books to Read:

*The Cat in the Hat Comes Back* by, Dr. Seuss *The 100 Hats of the Cat in the Hat* by, Tish Rabe

What Cat is That? by, Tish Rabe

Or anything from the Dr. Seuss bibliography: https://en.wikipedia.org/wiki/Dr. Seuss bibliography

#### Song to sing:

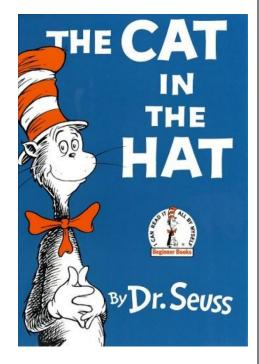
Three Little Kittens (lyrics to the right)

You tube video - <a href="https://www.youtube.com/watch?v=moVW5f8iezs">https://www.youtube.com/watch?v=moVW5f8iezs</a>

Three little kittens, They lost their mittens, And they began to cry, Oh, mother dear, We sadly fear Our mittens we have lost. What! Lost your mittens, You naughty kittens! Then you shall have no pie. Mee-ow, mee-ow, You shall have no pie.

The three little kittens, They found their mittens, And they began to cry, Oh, mother dear, See here, see here, Our mittens we have found. What! Found your mittens, You darling kittens! Then you shall have some pie. Mee-ow, mee-ow, You shall have some pie. The three little kittens, Put on their mittens, And soon ate up the pie; Oh, mother dear, We greatly fear Our mittens we have soiled. What! Soiled your mittens, You naughty kittens! Then they began to sigh, Mee-ow, mee-ow, They began to sigh.

The three little kittens, They washed their mittens, And hung them out to dry; Oh mother dear, Look here, look here, Our mittens we have washed. What! Washed your mittens, You're such good kittens. But I smell a wolf close by! Hush! Hush! Hush! Hush! I smell a wolf close by.





# The Cat in the Hat

# Classic Dr. Seuss - Week One

## Day Two

## Activities:

- 1. Read "There's a Wocket in my Pocket"
- 2. Draw and write worksheet
- 3. "Sew" a pocket (lacing card)



4. Make a "Wocket" to put in your pocket. Color a craft stick, paste on googly eyes and yarn or feathers for hair.



5. Draw a map of your house

## Other Books to Read:

A Pocket for Corduroy by Don Freeman A Pocket Full of Kisses by Audrey Penn There's A Map on My Lap! by Tish Rabe In a People House by Dr. Seuss Me on the Map by, Joan Sweeney

#### Song to Sing:

**Ring Around the Rosy** (sing while walking hand in hand around a circle) Ring around the rosy Pocket full of posies Ashes, ahses, we all fall down! (fall on the floor)


#### Song to Sing:

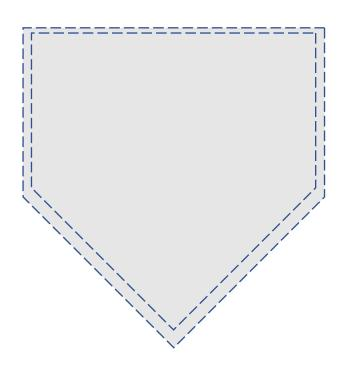
**The Wise Man Built his House Upon the Rock** The wise man built his house upon the rock, The wise man built his house upon the rock, The wise man built his house upon the rock, And the rains came tumbling down!

The rains came down and the floods came up, The rains came down and the floods came up, The rains came down and the floods came up, And the house on the rock stood firm.

The foolish man built his house upon the sand, The foolish man built his house upon the sand, The foolish man built his house upon the sand, And the rains came tumbling down!

The rains came down and the floods came up, The rains came down and the floods came up, The rains came down and the floods came up, And the house on the sand went SPLAT!






# There's a Wocket in my Pocket

Classic Dr. Seuss - Week One

## Day Three



### Activities:

- 1. Read "One Fish, Two Fish, Red Fish, Blue Fish
- 2. Color. Trace, Write Worksheet
- 3. Use and abacus to practice counting.
- 4. Have multi-colored goldfish for a snack, sort and count them before you eat.
- 5. Go fishing, or go to your local pet store to look at the fish in the tanks.

## Other Books to Read:

Ten Apples on Top! By, Dr. Seuss

Dr. Seuss' 123

The Rainbow Fish by Marcus Pfister

Fish Eyes; A Book You Can Count on by, Lois Ehlert

#### Song to Sing:

#### 1,2,3,4,5


One, two, three, four, five Once I caught a fish alive Six, seven, eight, nine, ten Then I let it go again

Why did you let it go? Because it bit my finger so Which finger did it bite? This little finger on the right

#### Video to Watch:

Three Little Fishes

https://www.youtube.com/watch?v=ZHYmAhrkHu A



Classic Dr. Seuss - Week One

## **Day Four**



- 1. Read "Hop on Pop"
- 2. Color/ Trace/ Write Worksheet
- 3. Hop around on a Hippity Hop.
- 4. Play Leap Frog
- 5. Play Hopscotch



6. Hop on Pop Word Game - <u>https://simpleplayideas.com/hop-pop-word-games#\_a5y\_p=3319968</u>



#### Other Books to Read:

Hop A Little, Jump A Little! by Annie Kubler

By Dr. Seuss

The SIMPLEST SEUSS for TODDLERS' USE

One, Two, Three...jump! by Carol Thompson

Jump! by Scott M. Fischer

Don't Move! Ne Bouge Pas! ¡No Te Muevas! by Anne-Sophie Tilly

GHT - FAR

#### Song to Sing: Hey Diddle Diddle

Hey diddle diddle

And the cat and the fiddle

The cow jumped over the moon

The little dog lied to see such a sport

And the dish ran away with the spoon

#### Song to Sing: Skip to my Lou

Skip, skip, skip to my lou Skip, skip, skip to my lou Skip, skip, skip to my lou Skip to my lou, my darlin'


Flies in the buttermilk, shoo, shoo, shoo Flies in the buttermilk, shoo, shoo, shoo Flies in the buttermilk, shoo, shoo, shoo Skip to my lou, my darlin'



# Hop on Pop

Classic Dr. Seuss - Week One

Day Five



### Activities:

- 1. Read "Horton Hears a Who"
- 2. Color/Trace/ Write Worksheet
- 3. Watch the Horton Hears a Who movie
- 4. Make your own flower to carry around your speck, using a pipe cleaner and pompoms. Attach a card that says, "A person's a person, no matter how small."



#### Other Books to Read:

Horton Hatches an Egg by, Dr. Seuss If I Ran the Zoo by, Dr. Seuss If I Ran the Circus by, Dr. Seuss The Saggy Baggy Elephant by Kathryn Jackson I Am Love: A Book of Compassion by Susan Verde Have You Filled A Bucket Today?: A Guide to Daily Happiness for Kid by Carol McCloud

#### Song to Sing: If You're Happy and You Know it

If you're happy and you know it, clap your hands! (stomp your feet, shout hooray!)

If you're happy and you know it, clap your hands! (stomp your feet, shout hooray!)

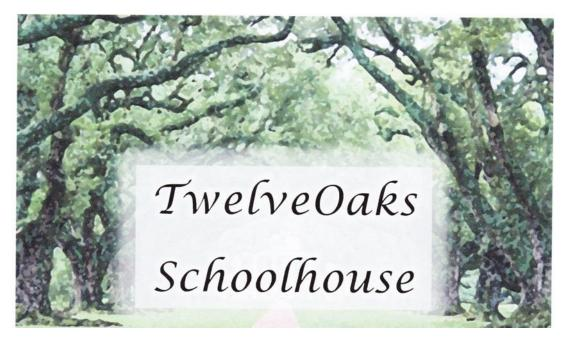
If you're happy and you know it, and you really want to show it;

If you're happy and you know it, clap your hands! (stomp your feet, shout hooray!)

#### Video to Watch: Will I Am singing "What I am" (Sesame Street)

https://www.youtube.com/watch?time\_continu e=44&v=cyVzjoj96vs&feature=emb\_logo





Feature Stories and Fairy Tales - Classic Dr. Seuss Part One

Thank you for downloading the Classic Dr. Seuss Part One Lesson Guide. All of the curriculum on my website is intended for home use. There are Amazon Affiliated links on my site of any books or supplies I mention. If you decide to buy any of them, please use the links on my website. I take no credit for most of the images I use. It's either on-line clip art or pictures that I may or may not modify, or drawings from my son, Sky Bott. He asks that I mention his YouTube channel, MrSkyPanda. It's a family friendly channel. I'm especially proud of the CandyWorld Episodes.

If you really enjoy Twelve Oaks Schoolhouse curriculum and printables, consider donating on the website.

twelveoaksschoolhouse.com

Kendra Bott